INSTALLATION GUIDE FOR SAX8405MBK

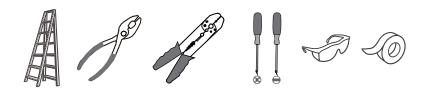
SAFETY INFORMATION

Please read and understand this entire manual before attempting to assemble, install or operate the product.

WARNING

- RISK OF ELECTRIC SHOCK Before beginning installation, turn off electricity at the circuit breaker box or the main fuse box.
- CAUTION
- For your safety, read instructions completely before beginning installation. If in doubt about electrical installation, consult a licensed electrician.

TOOLS REQUIRED

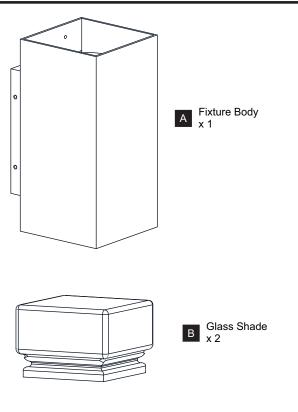


CARE AND MAINTENANCE

Wipe clean using soft, dry cloth or static duster. Always avoid using harsh chemicals and abrasives to clean fixture as they may damage • the finish.

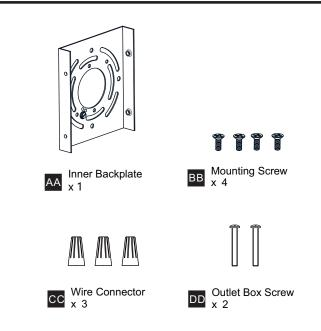
If you need further assistance call Quoizel Customer Care at 1-800-645-3184 (9:00am - 5:00pm EST), or visit us on-line at www.quoizel.com.

PACKAGE CONTENTS



Lock Screw x 4

MOUNTING HARDWARE



Released Date: 2024-08-19

Wattage

16W

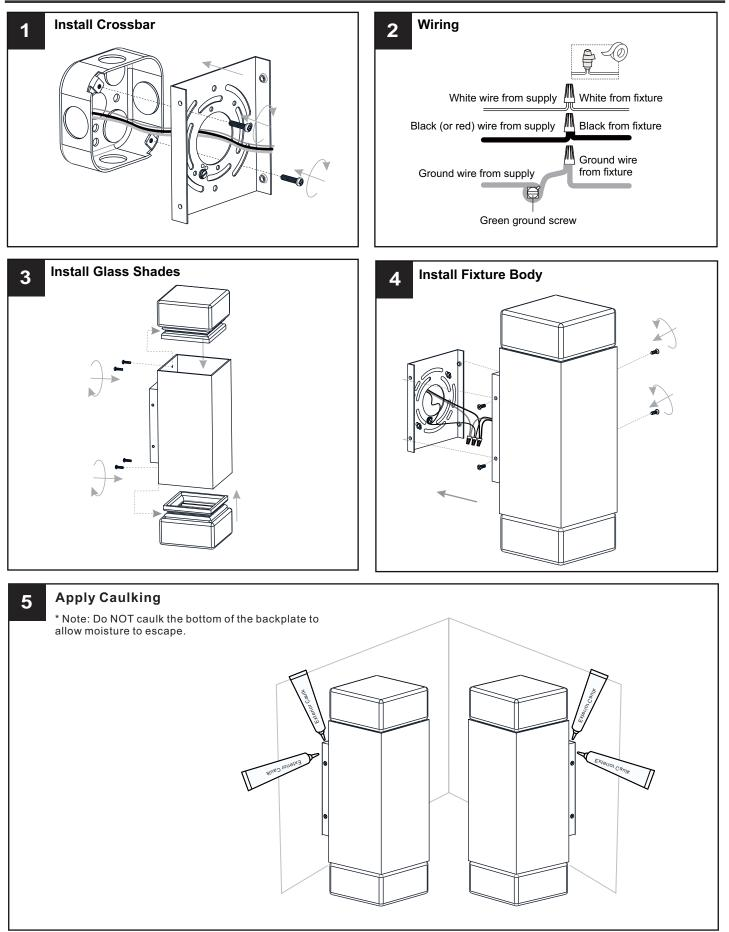
120Vac, 60Hz

SAX8405MBK

Model No.

Ratings

INSTALLATION



Your installation is now complete! Restore electricity and save this sheet for future reference.